## GPS 240

- ... reduces setting-up times.
- ... ensures precision and quality.
- ... is sealed against dirt and swarf.
- ... has lightweight pallets.
- ... suitable for automatic changing with System 3R's automation program.

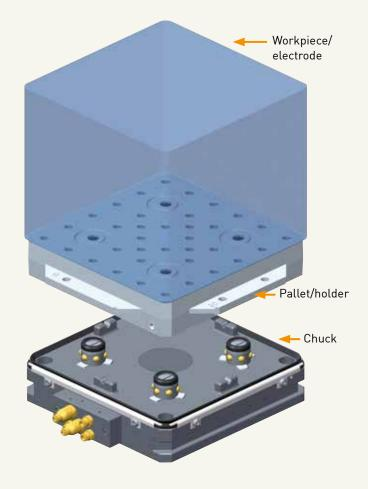
The machining zero point is defined by the centre of the chuck in the GPS 240 system. The chuck can be mounted on the machine table of any machine tool.

The standardised hole pattern of the pallet allows the fixation of workpieces, fixtures and accessories such as vices, three-jaw chucks and magnetic tables from below. This gives collision-free mounting, even with five-sided machining.

The economical, pressure-die-cast aluminium pallets are very light, making them also suitable for manual handling. Naturally the GPS 240 is also suitable for automatic changing.

The chuck seal prevents dirt penetrating between the chuck and the pallet. This simplifies maintenance and lengthens the life of the components. A lifting mechanism which operates on locking/opening protects the references when loading heavy workpieces.

- + Repetition accuracy within 0.002 mm
- + Indexing accuracy within 0.005 mm
- + Locking force 30 000 N (with force boost 60 000 N)
- + Fixed index positions 4x90°
- + Required air pressure, pneumatic chuck 6 bar
- + Recommended max workpiece weight 150kg.



Die-cast aluminium pallets with standardised hole pattern or solid aluminium pallets.

The Z-references are airblast cleaned, through nozzles in the Z-references of the chuck. Pallet with handles for manual pallet handling or automated pallet change by robot.

A lifting mechanism which operates on clamping /releasing protects the references when loading heavy workpieces.

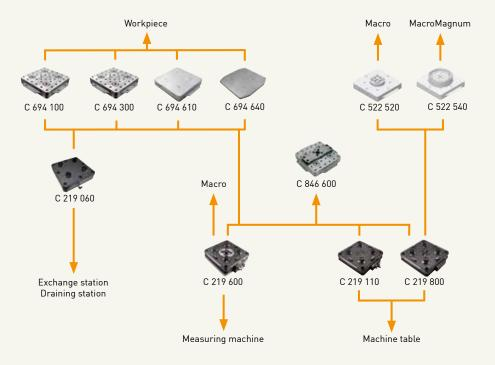
Spring loaded clamping mechanism. Releasing by air.

Seal for a completely sealed chuck-pallet interface against dirt and swarf.

Hardened chuck body with prisms for X/Y centring made out of one piece for maximum stability. Indexing 4 x 90°.

Connection bloc.

## GPS 240 – Chucks



Chucks, square	Article number	Feature	
Pneumatic automatic/manual	C 219 110	for manual & automatic machining operations	
Pneumatic automatic/manual	C 219 600	built-in pneumatic Macro chuck	
Pneumatic automatic/manual	C 219 800	connection from below, 2-fold Airdock	
Pneumatic automatic/manual	C 210 060	dummy chuck	

Pallets, square		Article number	Feature	Size (mm)
Cast aluminium	Q	C 694 100		240x240
Cast aluminium	Q	S 694 300	ground	240x240
Solid aluminium	×////	S 694 610		240x240
Solid aluminium	×////	C 694 640		300x300

VIII Pallet with coined cams.


 $\ensuremath{\mathbb{O}}$  Pallet with spring-loaded pin.

### GPS 240 - Chucks

#### GPS 240 Chuck automatic, C 219 110

Pneumatic table chuck, mainly intended for applications in die-sinking EDM machines.

- Required air pressure 6 bar
- 5 air connections
- Repetition accuracy 0.002 mm
- Indexing accuracy 0.005 mm
- Clamping force 30 000 N/60 000 N
- Recommended control unit C 810 830
- Air-blast cleaning of the references
- Weight 17 kg.





## GPS 240 Pneumatic chuck with built-in Macro chuck, C 219 650

Pneumatic chuck with built-in Macro chuck. Intended mainly for measuring machines.

The following pallets can be mounted in GPS 240 by means of C 219 650: Macro 54x54 mm and Macro 70x70 mm

- Required air pressure 6 bar
- Air-blast cleaning of the references
- Weight 22 kg.

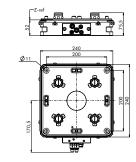


## GPS 240 Chuck automatic with 2-fold Airdock, C 219 800

For manual and automatic machining operations.

- Builing-in height 52 mm
- Air connections positioned centrally on the underside prism Z-claing clamping/releasing Turbo/ventilation
- Medium connection 2-fold
- Clamping force 30 000 N/60 000 N
- Weight 17 kg.



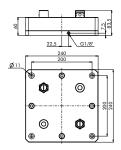


#### GPS 240 Dummy chuck, C 210 060

Dummy chuck for clamping a GPS 240 pallet on a exchange or draining station.

- Required air pressure 6 bar
- Weight 9.5 kg.







#### GPS 240 – Pallets

#### GPS 240 Pallet 'EDM/Grinding', C 694 100

#### Cast aluminium pallet.

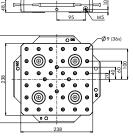
- Construction height 48.1 ±0.01 mm
- X/Y-centring with spring-loaded pin
- Recommended workpiece weight 100 kg
- Supplied with C 531 500 sealing plugs
- Weight 4.8 kg

#### S 500 090

• Set of 4x C 694 100


#### S 500 100

• Set of 10x C 694 100



#### GPS 240 Master pallet, C 846 600

The pallet has a ground reference ruler and a ground indication hole for alignment of the references.



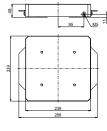
#### GPS 240 Pallet 240x240 mm, C 694 610

#### Solid aluminium pallet.

Suitable for fixtures and accessories.

- Prepared for automation.
- Construction height 48 ±0.01 mm
- X/Y-centring with coined cam
- Recommended workpiece weight 150 kg.
- Weight 7.4 kg

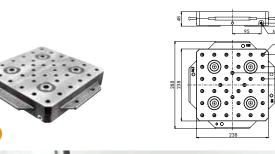




#### GPS 240 Pallet 'Adaptation', C 694 300

Ground cast aluminium pallet. Suitable for fixtures and accessories.

- Prepared for automation.
- Construction height 48.0 ±0.005 mm
  X/Y-centring with spring-loaded pin
- Recommended workpiece weight 100 kg
- Recommended workpiece weight 100 kg
   Supplied with C 531 500 sealing plugs
- Weight 4.8 kg





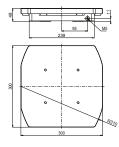
#### GPS 240 Pallet 300x300 mm, C 694 640

#### Solid aluminium pallet.

Suitable for fixtures and accessories.

- Prepared for automation.
- Construction height 48 ±0.01 mm
- X/Y-centring with coined cam
- Recommended workpiece weight 150 kg.
- Weight 9 kg





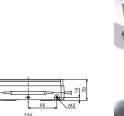
V///

VIII Pallet with coined cams.

Pallet with spring-loaded pin.



 $\bigcirc$ 



V*III* 

0

 $\bigcirc$ 

#### GPS 240 - Accessories

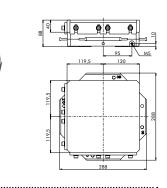


#### GPS 240 Magnetic table, C 694 260

High-precision magnetic plate for grinding work and for erode.

\_\_\_\_\_

- Magnetic field height 5 mm
- Holding force 100 N/cm<sup>2</sup>
- Dimensions 240x240x88 mm
- Weight 23 kg.



. . . . . . . . . .

.....

\**-**

Q

#### Pneumatic chuck adapter, GPS 240-MacroMagnum, C 522 540

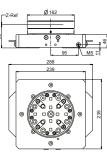
Chuck adapter with built-in pneumatic Macro Magnum chuck for mounting in C 219 800.


• Built-up height 80 mm

C 694 300

- X/Y-centring with springy cams, hardened, stainless
- MacroMagnum chuck 3R-90809.03
- Drawbar 3R-605.1 or 3R-605.4
- Adapted for automatic changing
- Weight 11.7 kg.







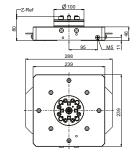
#### Pneumatic chuck adapter, GPS 240-Macro, C 522 520

\**-**

# Chuck adapter with built-in pneumatic Macro chuck for

- mounting in C 219 800.
- Built-up height 80 mm
- X/Y-centring with springy cams, hardened, stainless
- Macro chuck 3R-24460
- Drawbar 3R-605.1 or 3R-605.4
- Adapted for automatic changing
- Weight 8.5 kg.







#### GPS 240 – Accessories

#### **GPS 240 Controllers**

#### C 810 830

Unit for controlling pneumatic chucks C 219 110.

• 4 connections – X/Y-locating – air-blast cleaning of Z – open/lock – turbo/ventilation.



#### C 810 850

Unit to control two pneumatic chucks.

5 connections – X/Y-locating – air-blast cleaning of Z – open/lock – turbo/ventilation – ventilation tube.



#### C 810 810

Unit for controlling pneumatic chucks C 219 600.

 6 connections - X/Y-locating – air-blast cleaning of Z – clamping/releasing – turbo/venting – Macro clamping/releasing – Macro air-blast cleaning of Z / turbo

#### GPS 240 Spare parts set, S 220 000

Contains all elements for a normal service.

- Suitable for all square chucks
- Recommendation: every 2 years if used manually and annually if used in the automation system.

.....







#### GPS 240 Chuck seal, C 219 007

The chuck seal is a wear part which should be replaced every three to six months.

.....

- Material Viton
- Supplied singly



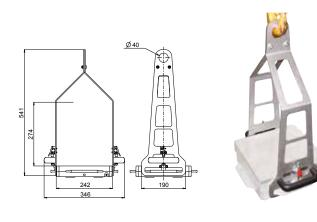


#### GPS 240 Lifting grip, C 810 960

Lifting gear for handling GPS 240 pallets 240x240 mm.

.....

• Weight 2.9 kg.





### GPS 240 - Accessories

#### GPS 240 Seals, C 531 250

- To seal the holes in the four clamping elements of the pallet.
- Material elastomer
- Supplied in sets of 20.

#### GPS 240 Reference protectors, C 531 210

- To protect the Z-reference of the pallet.
- Supplied in sets of 20.







#### GPS 240 Sealing plugs, C 531 500

.....

Plugs for sealing GPS 240 pallets.

Code carriers, 3R-863.01

GPS 240 pallets.

3R-863.01-10 • Sets of 10 pieces.

• Supplied in sets of 40.



#### Code carrier, fixture, C 960 740

Fixture for code carrier 3R-863.01-10.

• The code carrier can be clicked into position.



With pre-programmed unique identity, designed for







#### GPS 240 - User kits

#### GPS 240 Clamp kit, C 810 870-XX

E 030 220 clamp (x4) E 010 144 washer M10 (x4) E 010 143 washer M8 (x4) E 000 428 Allen screw M10x45 (x4) E 000 354 Allen screw M8x45 (x4) **01** E 040 030\* T-slot nut M10x12 (x4) 02 E 040 031\* T-slot nut M10x14 (x4) 03 E 040 032\* T-slot nut M10x16 (x4) 04 E 040 033\* T-slot nut M10x18 (x4) E 040 020\* T-slot nut M8x12 (x4) 05 E 040 021\* T-slot nut M8x14 (x4) 06 E 040 022\* T-slot nut M8x16 (x4) 07 E 040 023\* T-slot nut M8x18 (x4) 08 \* When ordering, state the required

\* When ordering, state the required dimension of the T-slot nut.





#### GPS 240 Presetting station, C 810 650

For alignment of workpieces on GPS 240 pallets.

- Parallelism 0.005 mm
- Required air pressure 6 ±1 bar
- Supplied with dial indicator, dial indicator holder and actuator.



#### GPS 240 Clamp strip kit, C 810 880-XX

- C 810 881 undrilled clamp strip (x2)
- E 010 144 washer M10 (x4) E 010 143 washer M8 (x4)
- E 010 143 Washer M8 (x4) E 000 428 Allen screw M10x45 (x4)
- E 000 354 Allen screw Mr0x45 (x4)
- **01** E 040 030\* T-slot nut M10x12 (x4)
- **02** E 040 031\* T-slot nut M10x14 (x4)
- 03 E 040 032\* T-slot nut M10x16 (x4)
- 04 E 040 033\* T-slot nut M10x18 (x4)
- **05** E 040 020\* T-slot nut M8x12 (x4)
- **06** E 040 021\* T-slot nut M8x14 (x4) **07** E 040 022\* T-slot nut M8x16 (x4)
- **U7** E U4U U22\* I-slot nut M8x16 [x4 **09**  $\Box$  0/0.022\*  $\Box$  slot put M8x18 [x4
- **08** E 040 023\* T-slot nut M8x18 (x4)

\* When ordering, state the required dimension of the T-slot nut.



